SURFACE MOUNT TEMPERATURE VARIABLE ATTENUATOR





DATA SHEET PART SERIES: WTVAXX00NXXSMTF SHEET 1 OF 2 Dwg 1013065

EN 16-1146

FEATURES

APPLICATIONS

Temperature Variable **Power Amplifiers** Compact Package Instrumentation Wideband Performance Mobile Networks Passive Gain Compensation Point-to-Point Radios Rugged Construction Satellite Communications MIL-PRF-3933

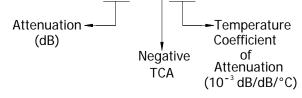
Military Radios **Up/Down Converters**



EMC Technology is the leading authority in temperature variable attenuators. Thermopad® temperature variable attenuators have been a highly reliable passive solution for over temperature gain compensation for more than 20 years. All Thermopad® products can be qualified for high-reliability and space applications.

ORDERING INFORMATION Part Identifier:

WTVAXXOONXXSMTF



SPECIFICATIONS 1.0 ELECTRICAL

Nominal Impedance: 50 ohms Frequency Range: DC - 20 GHz 200 MilliWatts CW Power Rating:

Attenuation Values Available: 2 - 10 dB

Attenuation Accuracy @ 25°C: ± 0.5 dB @ DC - 15 GHz

± 1.0 dB @ 15 - 20 GHz

VSWR @ 25°C: 1.40:1 Typical @ DC - 20 GHz

1.70:1 Max @ DC - 20 GHz

Peak Power: 2 W (10 µs pulse width, 1 % duty cycle)

2.0 ENVIRONMENTAL

Operating Temperature: -55°C to +150°C Non-operating Temperature: -65°C to +150°C Temperature Coefficient: ± 0.001 dB/dB/C

3.0 MARKING

Unit Marking: None

4.0 QUALITY ASSURANCE

Sample Inspect Per ANSI/ASQC Z1.4 General Inspection, Level II, AQL=1.0.

- Visual and Mechanical Examination for Conformance to Outline Drawing Requirements Sample Inspection (Destructive Testing).
- Select three (3) units from lot and measure DCA every 20°C over the temperature range of

SURFACE MOUNT TEMPERATURE VARIABLE ATTENUATOR





DATA SHEET PART SERIES: WTVAXX00NXXSMTF

SHEET 2 OF 2 Dwg 1013065 EN 16-1146 Revision B

-55°C to +125°C; Calculate using linear regression, the slope of the curve.

3. Calculate TCA using the following formula:

$$TCA = \frac{Slope}{Attenuation @ 25°C}$$

- Inspection in accordance with 824W170 and 824F036, for commercial grade product.
- Test Data Requirements:
 No Data Required for Customer Data Retention 24 Months

5.0 PACKAGING

Standard: Tape and Reel

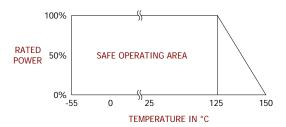
6.0 MECHANICAL

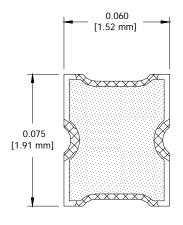
Substrate Material: Alumina

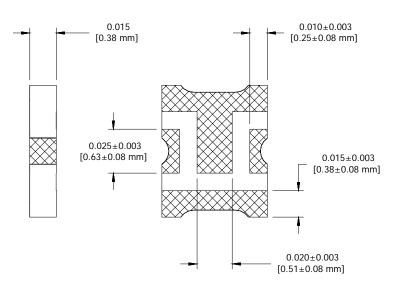
Terminal Material: Thick Film, Lead Free Plating

Ground Plane: Thick Film
Resistive Element: Thick Film

Metric Dimensions: Provided for reference only







Unless Otherwise Specified: TOLERANCE: $X.XX = \pm 0.01$ $X.XXX = \pm 0.005$