RESISTOR CHIP 10 WATT



DATA SHEET PART SERIES: 81-3031-X-X

SHEET 1 OF 2 Dwg 81-3031 EN 13-3508 Revision-

FEATURES

APPLICATIONS

Wide Band Operation Broadcast


High Power Filters
Direct Attached High Power Amplifiers

Low Capacitance Isolators
Easy Installation Military

Wide Resistance Range Instrumentation

GENERAL DESCRIPTION

EMC Technology offers the widest selection of chip resistors worldwide. Chip components are offered in both thick and thin film resistive material and available in Alumina, Aluminium Nitride, Beryllium Oxide and CVD Diamond.



ORDERING INFORMATION Part Identifier:

SPECIFICATIONS

1.0 ELECTRICAL

Resistance Range: 50 - 100 OHMS

Resistance Tolerance: ±5% standard 1% and 2% available

Input Power CW: 10 watts @ 100°C heat sink, derated linearly to zero power at 150°C

Peak Power: 100 watts (based on 10us pulse width and 1% duty cycle)

2.0 ENVIRONMENTAL

Operating Temperature: -55°C to +150°C

Non-operating Temperature: -65°C to +150°C

Temperature Coefficient: +/-200 PPM / °C max

3.0 MARKING

Unit Marking: No Marking

4.0 QUALITY ASSURANCE

Visual and Mechanical Inspection: Per 824W107

DC Resistance Check: 100% DC Resistance Check

Data Retention: Standard

5.0 PACKAGING

Standard Packaging: Tape and Reel

RESISTOR CHIP 10 WATT



DATA SHEET PART SERIES: 81-3031-X-X

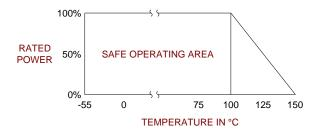
SHEET 2 OF 2 Dwg 81-3031 EN 13-3508 -Revision

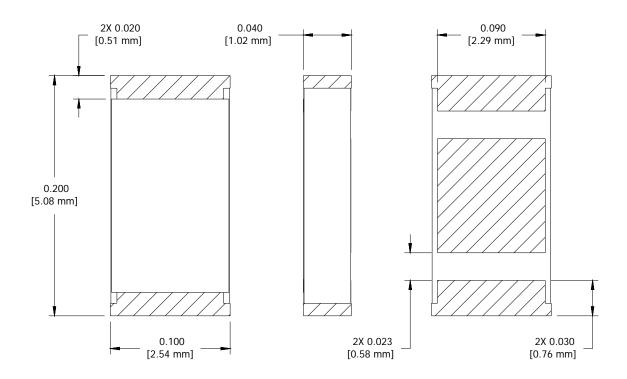
6.0 MECHANICAL

Substrate Material: Beryllium Oxide Resistive Film: Thin Film

Terminal Material: Thick film, Nickel barrier Tin/Lead plated

Metric Dimensions: Provided for reference only





Unless Otherwise Specified: TOLERANCE: $X.XX = \pm 0.02$ $X.XXX = \pm 0.010$