TERMINATION CHIP 30 WATT



EN 13-3453


PART SERIES: 82-3019 DATA SHEET

FEATURES

Wide Band Operation High Power **Direct Attached** Low VSWR Easy Installation

APPLICATIONS

Mobile Networks Broadcast **High Power Amplifiers** Isolators Military Instrumentation



Dwg 82-3019

GENERAL DESCRIPTION

EMC Technology offers the widest selection of chip terminations worldwide. Chip components are offered in both thick and thin film resistive material and available in Alumina, Aluminum Nitride, Beryllium Oxide and CVD Diamond.

ORDERING INFORMATION

Part Identifier: 82-3019

SPECIFICATIONS

1.0 ELECTRICAL

Nominal Impedance:	50 ohms
Frequency Range:	DC - 1.0 GHz
VSWR:	1.50:1 Max
Input Power CW:	30 Watts @ 100°C heat sink, derated linearly to zero power and 150°C
Peak Power:	300 Watts (based on 10us pulse width and 1% duty cycle)
DC Resistance:	50 Ω ±5%

2.0 ENVIRONMENTAL

Operating Temperature: -55°C to +150°C Non-operating Temperature: -65°C to +150°C Temperature Coefficient: +/-200 PPM / °C max

3.0 MARKING

Unit Marking:

No Marking

4.0 QUALITY ASSURANCE

Visual and Mechanical Inspection: Per 824W107 DC Resistance Check: 100% DC Resistance Check Data Retention: Standard

5.0 PACKAGING

Standard Packaging:

Tape and Reel

TERMINATION CHIP 30 WATT

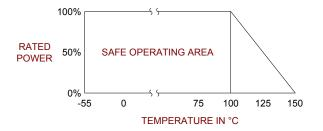


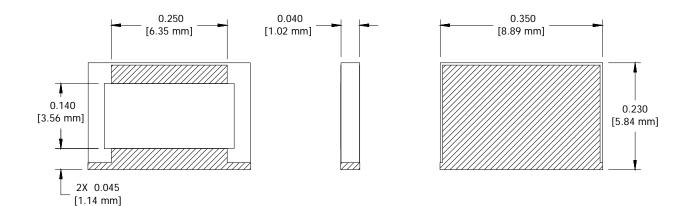
DATA SHEET PART SERIES: 82-3019

SHEET 2 OF 2 Dwg 82-3019 EN 13-3453 Revision-

6.0 MECHANICAL

Substrate Material: Resistive Film: Terminal Material: Metric Dimensions: Beryllium Oxide Thin Film Tin/Lead Provided for reference only





Unless Otherwise Specified: TOLERANCE: X.XX = ± 0.02 X.XXX = ± 0.010