## **ATTENUATOR FLANGE MOUNT 100 WATT**



**DATA SHEET** PART SERIES: 33-1003-XX.XX Dwg 33-1003

EN 13-3529

## **FEATURES**

#### **APPLICATIONS**

Mobile Networks Tab Launch High Power Broadcast


Integrated Heat Sink **High Power Amplifiers** 

Low VSWR Isolators Easy Installation Military

Instrumentation



EMC Technology offers the widest selection of flange mount attenuators worldwide. High power flange components offer excellent performance and the convenience of bolt on installation.



## ORDERING INFORMATION Part Identifier:

33-1003-XX.XX

Attenuation Value

## **SPECIFICATIONS** 1.0 ELECTRICAL

Nominal Impedance: 50 ohms Frequency Range: DC - 750 MHz

1 through 20 dB in 1 dB increments Attenuation Values Available:

Attenuation Accuracy: 1 through 10 dB  $\pm$  0.5 dB

11 through 20 dB ± 1.0 dB

100 watts @ 100°C heat sink, derated linearly to zero power at 150°C Input Power CW:

1000 watts (based on 10us pulse width and 1% duty cycle) Peak Power:

VSWR: 1.25:1 Max

### 2.0 ENVIRONMENTAL

Operating Temperature: -55°C to +150°C Non-operating Temperature: -65°C to +150°C Temperature Coefficient: +/-200 PPM / °C max

3.0 MARKING

Unit Marking: Logo and Part Number: legibility and permanency per MIL-STD-130

## 4.0 QUALITY ASSURANCE

Sample Inspect Per MIL-STD-105, Level II, 1.0% AQL.

Visual and Mechanical Examination for Conformance To Outline Drawing Requirements.

Measure Attenuation and VSWR Data Retention - Standard

5.0 PACKAGING

Standard Packaging: Tray

> Cage Codes: 24602 / 2Y194 www.emc-rflabs.com • +1 772-286-9300 Specifications are Subject to Change Without Notice AS 9100, ISO 9001 and 14001 Certified

# ATTENUATOR FLANGE MOUNT 100 WATT



DATA SHEET PART SERIES: 33-1003-XX.XX

SHEET 1 OF 2 Dwg 33-1003 EN 13-3529 Revision-

#### **6.0 MECHANICAL**

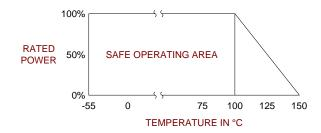
Substrate Material: Beryllium Oxide

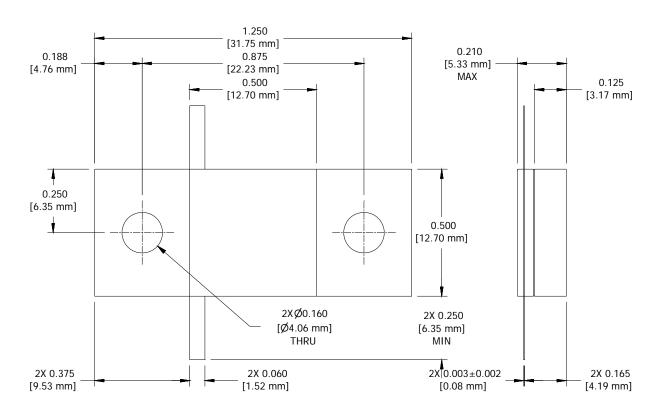
Resistive Film: Nichrome Cover Material: Alumina

Tab Material: Beryllium Copper

Tab Finish: Tin/Lead
Flange Material: Copper
Flange Finish Nickel

Metric Dimensions: Provided for reference only





Unless Otherwise Specified: TOLERANCE:  $X.XX = \pm 0.02$   $X.XXX = \pm 0.010$