ATTENUATOR HIGH RELIABILITY CHIP 2 WATT



DATA SHEET PART SERIES: HRTXXXXXXXWB1

SHEET 1 OF 2 Dwg 1009775 EN 16-0741 Revision C

FEATURES


APPLICATIONS

Small Footprint Mobile Networks High Power Broadcast

Surface Mount High Power Amplifiers
Low VSWR Isolators/Circulators

Easy Installation Military

Wide Attenuation Offering Instrumentation



GENERAL DESCRIPTION

EMC Technology offers the widest selection of chip attenuators worldwide. We offer a line of fixed attenuators in a high-reliability S-level common platform for space, military, and aerospace designs. The standard parts eliminate the need for costly and time-consuming drawings and specifications meeting the specification and testing requirements of Mil-PRF-55342. Parts may be ordered 100% tested to Group A with the option to add Group B or Group C. With our smart part numbering system, companies may designate the level of testing they require simply by indicating Group A, B, & C at the appropriate location in the part number.

ORDERING INFORMATION

Part Identifier: HRT_XXXXXXXWB1

XX-TEMPERATURE COEFFICIENT OF ATTENUATION 1X10° DB/DB/°C

X- ATTENUATION SHIFT NEGATIVE OR POSITIVE.

XX-TEST CODE: 0A=GROUP A; 0B=GROUP B; 0C=GROUP C

XX-DB VALUE SEE TABLE

SPECIFICATIONS

1.0 ELECTRICAL

Nominal Impedance: 50 ohms Frequency Range: DC – 6 GHZ

Attenuation Values Available: 1 – 10 in 1 dB increments

Attenuation Accuracy @ 25° C: $\pm 0.5 \text{ dB}$ @ 1GHz VSWR: 1.30:1 Max @ 1GHz

Input Power CW: Negative shifting: 2 watts cw.

Positive shifting: 0.25 watts cw.

Full rated power to 125°c, derated linearly to 0 watts at 150°c.

Temperature Coefficient of Attenuation:-0.003, -0.004, -0.005, -0.006, -0.007, and -0.009 dB/dB/°C

Temperature Coefficient Tolerance: ± 0.001 dB/dB/°C

2.0 ENVIRONMENTAL

Operating Temperature: -55°C to +150°C

3.0 MARKING

Unit Marking: None

ATTENUATOR HIGH RELIABILITY CHIP 2 WATT



DATA SHEET PART SERIES: HRTXXXXXXXWB1

SHEET 2 OF 2 Dwg <u>1009775</u> EN 16-0741 Revision C

4.0 QUALITY ASSURANCE

Visual Inspection Performed per TP-8965.

Perform Group A, B and/or C testing as indicated by the part number per TP-8965.

Test Data requirements

Test data required for customer see TP-8965.

Data retention - 24 months

Test samples required for customer see TP-8965.

5.0 PACKAGING

Standard Packaging: Waffle Pack

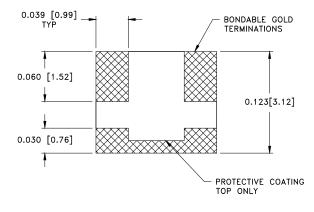
6.0 MECHANICAL

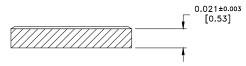
Substrate Material: Alumina, 96%, MIL-I-10

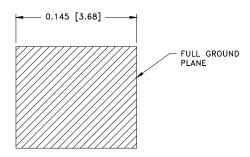
Resistive Film: Thick Film

Terminal Material: Thick Film, Bondable Gold Metric Dimensions: Provided for reference only

Workmanship PER MIL-PRF-55342







Unless Otherwise Specified: TOLERANCE: $X.XXX = \pm 0.005$