## ATTENUATOR TAB & COVER 150 WATT





DATA SHEET PART SERIES: 83A1006TCXX.00F

SHEET 1 OF 2 Dwg 83A1006TCF EN 13-3817 Revision -

FEATURES APPLICATIONS

Tab Launch Mobile Networks
High Power Broadcast

Excellent Heat Transfer High Power Amplifiers

Low VSWRIsolatorsEasy installationMilitary

Wide Attenuation Offering Instrumentation

**GENERAL DESCRIPTION** 

EMC Technology offers the widest selection of flangeless attenuators worldwide. Tab and cover components offer the highest performance of any style of attenuator component.



Part Identifier:

83A1006TC<u>XX</u>.00F

Attenuation Value



**SPECIFICATIONS** 

1.0 ELECTRICAL

Nominal Impedance: 50 ohms Frequency Range: DC - 1.0 GHz

Attenuation Values Available: 1 through 10 dB in 1 dB increments

Attenuation Accuracy: ± 1.0 dB

Input Power CW: 150 watts @ 100°C heat sink, derated linearly to zero power at 150°C

Peak Power: 1500 Watts (based on 10µs pulse width and 1% duty cycle)

VSWR: 1.50:1 Max

2.0 ENVIRONMENTAL

Operating Temperature: -55°C to +150°C

Non-operating Temperature: -65°C to +150°C

Temperature Coefficient: +/-200 PPM / °C max

3.0 MARKING

Unit Marking: Logo and Part Number; legibility and permanency per MIL-STD-130

4.0 QUALITY ASSURANCE

Sample Inspect Per MIL-STD-105, Level II, 1.0% AQL.
Visual and Mechanical Examination for Conformance To Outline Drawing Requirements.

Measure Attenuation and VSWR

Data Retention - Standard

**5.0 PACKAGING** 

Standard Packaging: Tray

Smiths microwave Form 423F109 Rev-

Cage Codes: 24602 / 2Y194
Specifications are Subject to Change Without Notice

www.emc-rflabs.com • +1 772-286-9300

AS 9100, ISO 9001 and 14001 Certified

## **ATTENUATOR TAB & COVER 150 WATT**





**DATA SHEET** PART SERIES: 83A1006TCXX.00F

SHEET 2 OF 2 **Dwg 83A1006TCF** 

EN 13-3817

## **6.0 MECHANICAL**

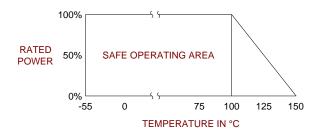
Substrate Material: Beryllium Oxide

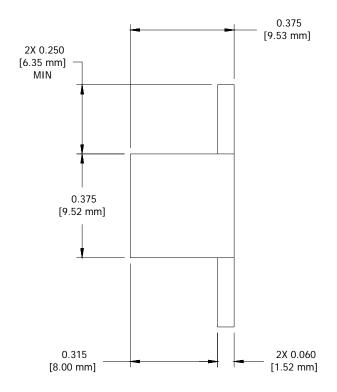
Resistive Film: Thin Film Cover Material: Alumina

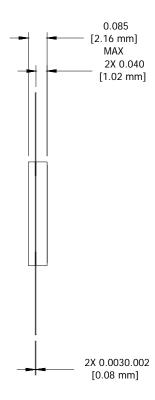
Tab Material: Beryllium Copper

Tab Finish: Silver

Metric Dimensions: Provided for reference only







TOLERANCE:  $X.XX = \pm 0.02$   $X.XXX = \pm 0.010$ Unless Otherwise Specified: