# **TERMINATION CHIP 100 WATT**



SHEET 1 OF 2 **DATA SHEET PART SERIES: 82-7027** 

Dwg 82-7027

EN 13-3450

#### **FEATURES**

**Direct Attached** 

#### **APPLICATIONS**

Mobile Networks Wide Band Operation High Power Broadcast


**High Power Amplifiers** 

Low VSWR Isolators Easy Installation Military

Instrumentation



EMC Technology offers the widest selection of chip terminations worldwide. Chip components are offered in both thick and thin film resistive material and available in Alumina, Aluminum Nitride, Beryllium Oxide and CVD Diamond.



# ORDERING INFORMATION

Part Identifier: 82-7027

### **SPECIFICATIONS**

#### 1.0 ELECTRICAL

50 ohms Nominal Impedance: Frequency Range: DC - 2.5 GHz VSWR: 1.35:1 Max

100 Watts @ 100°C heat sink, derated linearly to zero power and 150°C Input Power CW:

Peak Power: 1000 Watts (based on 10us pulse width and 1% duty cycle)

DC Resistance: 50 Ω ±5%

#### 2.0 ENVIRONMENTAL

Operating Temperature: -55°C to +150°C Non-operating Temperature: -65°C to +150°C +/-200 PPM / °C max Temperature Coefficient:

3.0 MARKING

Unit Marking: No Marking

## 4.0 QUALITY ASSURANCE

Visual and Mechanical Inspection: Per 824W107

DC Resistance Check: 100% DC Resistance Check

Data Retention: Standard

5.0 PACKAGING

Standard Packaging: Tape and Reel

smiths microwave Form 423F103 Rev-

Cage Codes: 24602 / 2Y194 Specifications are Subject to Change Without Notice

AS 9100, ISO 9001 and 14001 Certified

# **TERMINATION CHIP 100 WATT**



**PART SERIES: 82-7027 DATA SHEET** 

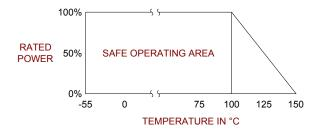
Dwg 82-7027

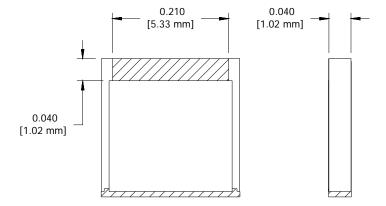
#### **6.0 MECHANICAL**

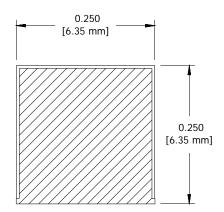
Substrate Material: Aluminum Nitride

Resistive Film: Nichrome Terminal Material: Tin/Lead

Metric Dimensions: Provided for reference only







Unless Otherwise Specified: TOLERANCE:  $X.XX = \pm 0.02$   $X.XXX = \pm 0.010$