RESISTOR CHIP 50 WATT



EN 13-3509

DATA SHEET

PART SERIES: 81A7028-X-X

FEATURES

Wide Band Operation High Power Direct Attached Low Capacitance Easy Installation Wide Resistance Range

GENERAL DESCRIPTION

EMC Technology offers the widest selection of chip resistors worldwide. Chip components are offered in both thick and thin film resistive material and available in Alumina, Aluminium Nitride, Beryllium Oxide and CVD Diamond.

ORDERING INFORMATION

Part Identifier:

81A7028-X-X

└ Tolerance -- Resistance Value

SPECIFICATIONS

1.0 ELECTRICAL

Resistance Range:	5 - 200 OHMS
Resistance Tolerance:	±5% standard 1% and 2% available
Input Power CW:	50 watts @ 100°C heat sink, derated linearly to zero power at 150°C
Peak Power:	500 watts (based on 10us pulse width and 1% duty cycle)

2.0 ENVIRONMENTAL

Operating Temperature:-55°C to +150°CNon-operating Temperature:-65°C to +150°CTemperature Coefficient:+/-200 PPM / °C max

3.0 MARKING

Unit Marking:

No Marking

Tape and Reel

4.0 QUALITY ASSURANCE


Visual and Mechanical Inspection:	Per 824W107
DC Resistance Check:	100% DC Resistance Check
Data Retention:	Standard

5.0 PACKAGING

Standard Packaging:

APPLICATIONS

Broadcast High Power Filters High Power Amplifiers Isolators Military Instrumentation



Dwg 81A7028

RESISTOR CHIP 50 WATT

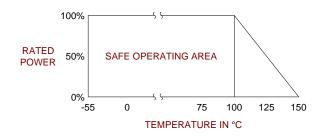


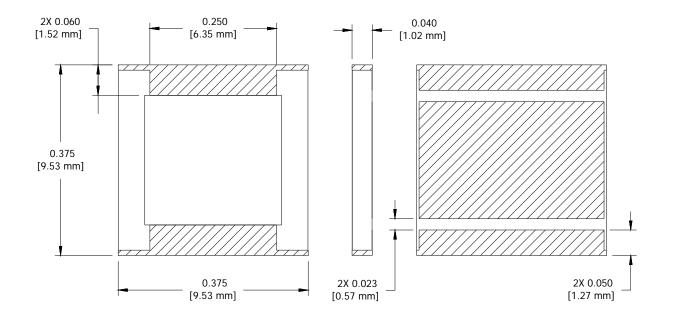
DATA SHEET PART SERIES: 81A7028-X-X

SHEET 2 OF 2 Dw<u>g 81A7028</u>_ EN 13-3509 Revision-

6.0 MECHANICAL

Substrate Material: Resistive Film: Terminal Material: Metric Dimensions: Aluminum Nitride Thin Film Thick film, Nickel barrier silver plated Provided for reference only





Unless Otherwise Specified: TOLERANCE: X.XX = ± 0.02 X.XXX = ± 0.010