TERMINATION CHIP 150 WATT

SHEET 1 OF 2

Dwg 82A3031F



EN 13-3450

DATA SHEET


PART SERIES: 82A3031F

FEATURES

Wide Band Operation High Power Direct Attached Low VSWR Easy Installation

APPLICATIONS

Mobile Networks Broadcast High Power Amplifiers Isolators Military Instrumentation



GENERAL DESCRIPTION

EMC Technology offers the widest selection of chip terminations worldwide. Chip components are offered in both thick and thin film resistive material and available in Alumina, Aluminum Nitride, Beryllium Oxide and CVD Diamond.

ORDERING INFORMATION

Part Identifier: 82A3031F

SPECIFICATIONS

1.0 ELECTRICAL

Nominal Impedance:	50 ohms
Frequency Range:	DC - 2.0 GHz
VSWR:	1.10:1 Max
Input Power CW:	150 Watts @ 100°C heat sink, derated linearly to zero power and 150°C
Peak Power:	1500 Watts (based on 10us pulse width and 1% duty cycle)
DC Resistance:	50 Ω ±2%

2.0 ENVIRONMENTAL

Operating Temperature:-55°C to +150°CNon-operating Temperature:-65°C to +150°CTemperature Coefficient:+/-200 PPM / °C max

3.0 MARKING

Unit Marking:

No Marking

4.0 QUALITY ASSURANCE

Visual and Mechanical Inspection:Per 824W107DC Resistance Check:100% DC Resistance CheckData Retention:Standard

5.0 PACKAGING

Standard Packaging:

Tape and Reel

TERMINATION CHIP 150 WATT



SHEET 2 OF 2

Dwg 82A3031F

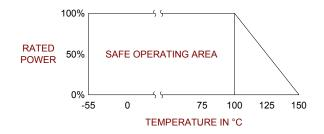


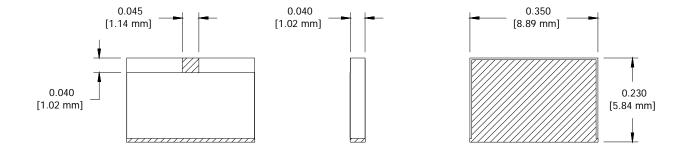
DATA SHEET PART SERIES: 82A3031F

6.0 MECHANICAL

Substrate Material: Resistive Film: Terminal Material: Metric Dimensions:

Beryllium Oxide Thin Film Silver Provided for reference only





Unless Otherwise Specified: TOLERANCE: X.XX = ± 0.02 X.XXX = ± 0.010