# ATTENUATOR CVD DIAMOND FLANGE MOUNT



DATA SHEET PART SERIES: CA0505D XXFT

Dwg 1013095

EN 13-3904 Revision -

#### **FEATURES**

DC - 18 GHz

CVD Diamond Substrate

Small Size

Highest Thermal Performance Excellent Peak Power Capability Self Passivated Thin Film Resistors


Unaffected By Moisture Integrated Heat Sink

#### **APPLICATIONS**

Stabilize Amplifiers

Improve VSWR Between Stages Protect Inputs from Overload Set Amplification Gain/Power

Isolate Oscillators
Isolate Couplers
Sample Output Power
Ideal for Space and Military



#### **GENERAL DESCRIPTION**

CVD Diamond Flange Attenuators offer extremely high power ratings and smallest size watt-per-watt of any attenuator configuration on the planet. These attenuators may be used in applications up to 30 GHz and are ideal for military and space applications because of their high power capability, broad frequency response and small, light-weight size. These attenuators are processed using all thin film construction. They are ideal for peak power applications. High reliability tested versions per MIL-PRF-55342 are also available. These products are S-level approved.

### ORDERING INFORMATION Part Identifier:

CA0505D XXFT

Attenuation Value

## SPECIFICATIONS 1.0 ELECTRICAL

Nominal Impedance: 50 ohms

Frequency Range: DC - 18 GHz

Attenuation Values Available: 0-10, 20, 30 dB

Attenuation Accuracy:

ATTENUATION ACCURACY (dB)				
dB VALUE	DC – 8 GHz	8 -12.4 GHz	12.4 – 18 GHz	
0 – 10	+ 0.25	+ 0.30	+ 0.50	
20	± 0.50	± 0.50	± 0.75	
30	± 0.50	± 0.50	± 1.00	

Input Power CW: 20 Watts

Peak Power: 200 Watts (1 µs pulse width/1% duty cycle)

Rev -

VSWR:

VSWR (MAX)				
dB VALUE	DC – 8 GHz	8 -12.4 GHz	12.4 – 18 GHz	
0-10, 20, 30	1.25:1	1.30:1	1.40:1	

#### 2.0 ENVIRONMENTAL

Operating Temperature: -55°C to +150°C Non-operating Temperature: -65°C to +150°C

Smiths microwave Form 423F120

Cage Codes: 24602 / 2Y194

www.emc-rflabs.com • +1 772-286-9300

AS 9100, ISO 9001 and 14001 Certified

### **ATTENUATOR** CVD DIAMOND FLANGE MOUNT



**DATA SHEET PART SERIES: CA0505D XXFT** 

EN 13-3904

#### 3.0 MARKING

Unit Marking: None

#### 4.0 QUALITY ASSURANCE

Sample Inspect Per MIL-STD-105, Level II, 1.0% AQL. Visual and Mechanical Inspection for Conformance to Outline Drawing Measure DC Attenuation Data Retention - Standard

#### **5.0 PACKAGING**

Standard: **Jewel Case** 

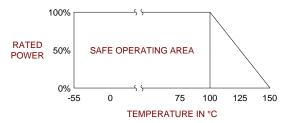
#### **6.0 MECHANICAL**

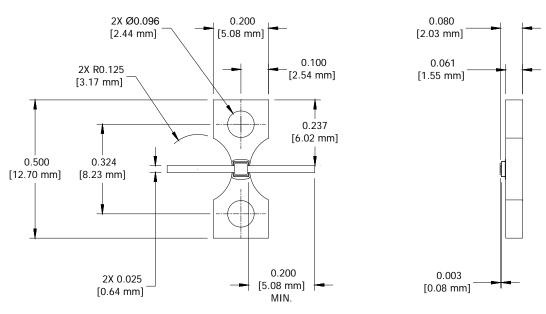
Substrate Material: **CVD** Diamond

Tab Material: Copper, Gold over Nickel Heat Sink: Copper, Gold over Nickel

Resistive Element: Passivated TaN

Per MIL-STD-454 Req. 9 Workmanship: Metric Dimensions: Provided for reference only





Unless Otherwise Specified: TOLERANCE:  $X.XX = \pm 0.01$   $X.XXX = \pm 0.005$