smiths interconnect

NEBULA Series

High Reliability Rugged SATA Connectors



Nebula: Rugged SATA Connectors



The Nebula Series by Smiths Interconnect is a high reliability SATA 6.0 Gbps connector line designed for rugged storage applications in harsh environment within the aerospace, defence and industrial market segments.

Used to transmit and receive critical data, the Nebula Connector Series provides the reliability required by mass storage devices to ensure maximum transfer speed under the most extreme environmental conditions. Standard SATA connectors were originally designed to meet the requirements of HDD (Hard Disk Drives) but are not durable enough to survive the capabilities of today's SSD (Solid State Drives) which are now being used more and more in remote and harsh environments.

Nebula Connector Series employs Hypertac® contacts as the foundation of its reliability which offer up to 100,000 mating cycles, immunity to shock, vibration and fretting, current carrying capacity up to 1.5 Amps per contact and low insertion/extraction forces; eliminating the quality and reliability issues associated with commodity connector solutions. Further, the pins and sockets are protected by recessed contacts within insulators which are made from rugged, heavy duty polymers that prevent cracking in extreme environments.

Smiths Interconnect's suite of products and services provides proven industry leading performance and unequalled reliability for heavy use, data storage applications such as rugged SSD storage solutions.

High reliability SATA 6.0 Gbps connector line designed for harsh environment and rugged storage applications within the commercial aerospace, defence and industrial market segments.

Features & Benefits

Utilizes field proven Hypertac® contact technology

- Wire basket design with 360° of contacts
- 50% lower contact resistance than conventional contacts

Meets mechanical footprint of standard COTS SATA device connectors

Optional quarter-turn locking feature available

Straddle, vertical PCB and right angle PCB production products currently available

All materials pass NASA outgassing requirements

Rugged mechanical design including 50 µin of gold plating on all mating surfaces

High speed design

- Superior signal integrity beyond 6 Gbps which exceeds the data rate requirements for the SATA standard
- Highly optimised connector design for high speed data rates, impedance matching and minimal losses

Long contact life

 Contacts perform up to 100,000 insertion/ extraction cycles with minimal degradation in performance

Extreme rugged performance

- Immunity to shock and vibration fretting
- 30 g of vibration (5 hrs. per axis)
- 100 g of shock (6 shocks per axis)

Technical Characteristics

Contact Diameter	0.4 mm (0.016")
Pitch	1.27 mm (0.050 ")

Mechanical & Environmental

Contact Resistance	< 8 mΩ (per contact)
Insertion/Extraction Force	3 lbs. max. / 2.5 lbs. max
Connector Life Cycle	> 5,000
Temperature Rating	-55°C to 125°C
Shock	100 g, 11 ms, half sine, 6 shocks per axis
Vibration	EIA 364-28, condition V test letter A, 30 g (3 axis, 5 hrs per axis)

Materials & Finishes

Insulator	LCP
Pin	Beryllium copper 50 µin gold over nickel on mating surface, 5 µin gold over nickel on solder tails
Sockets	Brass bodies with beryllium copper contact wires 50 µin gold over nickel on mating surface, 5 µin gold over nickel on solder tails

Electrical

Current Rating	1.5 A per contact
DWV	> 500V
Data Rate	> 6.0 Gbps

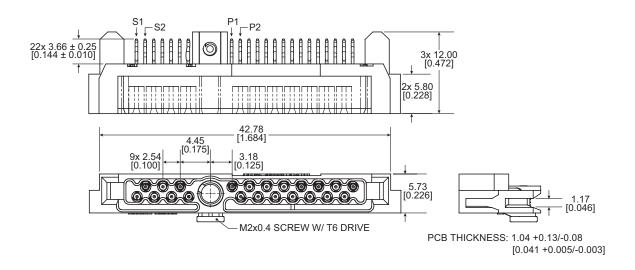
E

Dimensions Product drawings & PCB layouts

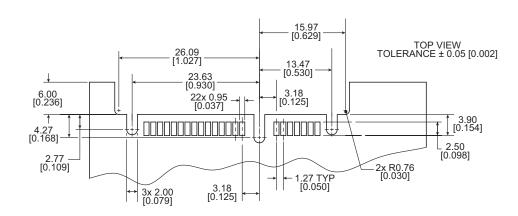
Straddle mount connector (device)

Product P/N: KSD22-SMT00H1TAH





PCB layout

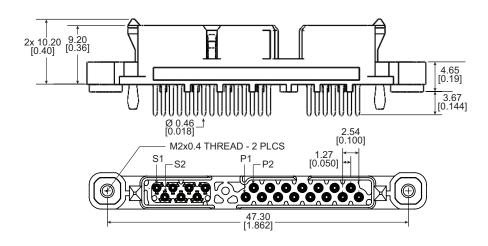


Dimensions Product drawings & PCB layouts

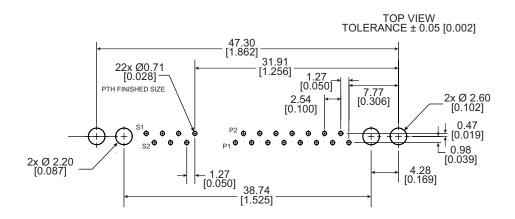
Vertical connector

Product P/N: KSD22-VFD04H0TAH





PCB layout




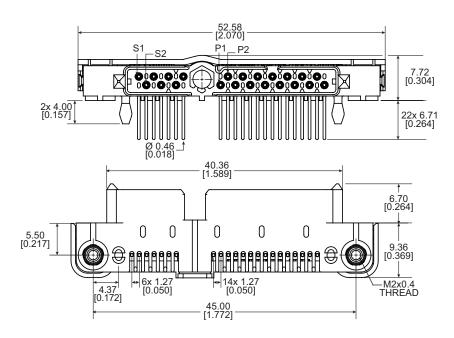
Dimension are in mm [inches]

Dimensions Product drawings & PCB layouts

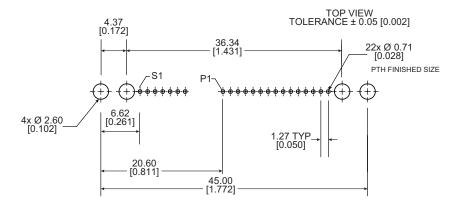
Right angle connector

Product P/N: KSD22-RFD08H0TAH





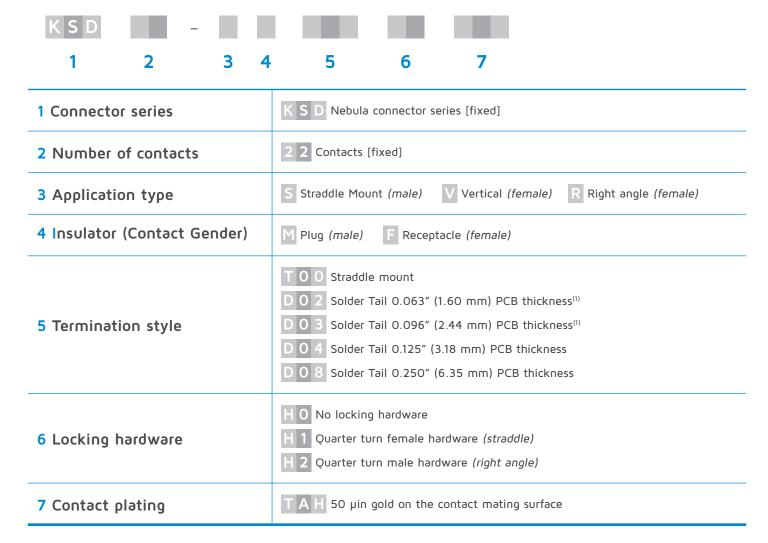
PCB layout



Dimension are in mm [inches]

How To Order





Notos

(1) Contact factory for availability

Worldwide Support

Connectors

Americas

Sales

connectors.uscsr@smithsinterconnect.com

Technical Support

connectors.ustechsupport@smithsinterconnect.com

Europe

Sales

connectors.emeacsr@smithsinterconnect.com

Technical Support

connectors.emeatechsupport@smithsinterconnect.com

Asia

Sales

asiacsr@smithsinterconnect.com

Technical Support

asiatechsupport@smithsinterconnect.com

Fibre Optics & RF Components Americas

Sales

focom.uscsr@smithsinterconnect.com

Technical Support

focom.tech support@smiths interconnect.com

Europe

Sales

focom.emeacsr@smiths interconnect.com

Technical Support

focom.tech support@smiths interconnect.com

Asia

Sales

focom.asiacsr@smithsinterconnect.com

Technical Support

focom.techsupport@smithsinterconnect.com

Semiconductor Test

Americas

Sales

semi.uscsr@smithsinterconnect.com

Technical Support

semi.techsupport@smithsinterconnect.com

Europe

Sales

semi.emeacsr@smithsinterconnect.com

Technical Support

semi.techsupport@smithsinterconnect.com

Asia

Sales

semi.asiacsr@smithsinterconnect.com

Technical Support

semi.techsupport@smithsinterconnect.com

RF/MW Subsystems

Americas, Europe & Asia

Sales

subsystems.csr@smithsinterconnect.com

Technical Support

subsystems.techsupport@smithsinterconnect.com

Connecting Global Markets

