TERMINATION CHIP 15 WATT



DATA SHEET PART SERIES: CT1005

SHEET 1 OF 2 Dwg 1008725 EN 16-0877 Revision L

FEATURES

APPLICATIONS

Wide Band Operation Mobile Networks High Power Broadcast

Direct Attached High Power Amplifiers

Low VSWRIsolatorsEasy installationMilitary

Instrumentation



GENERAL DESCRIPTION

EMC Technology offers the widest selection of chip terminations worldwide. Chip components are offered in both thick and thin film resistive material and available in Alumina, Aluminium Nitride, Beryllium Oxide and CVD Diamond.

ORDERING INFORMATION

Part Identifier: CT1005

SPECIFICATIONS

1.0 ELECTRICAL

Nominal Impedance: 50 ohms
Frequency Range: DC- 4 GHz
VSWR: 1.25:1 Max

Input Power CW: Heat Sink 100°C: 15 Watts. (Derate Power Linearly to 0 Watts @ 125°C)

Peak Power: 150 Watts (Based on 100 µs pulse width and 1% duty cycle)

DC Resistance: $50 \Omega \pm 5\%$

2.0 ENVIRONMENTAL

Operating Temperature: -55°C to +150°C

Non-operating Temperature: -55°C to +150°C

Temperature Coefficient: +/-200 PPM / °C max

3.0 MARKING

Unit Marking: None

4.0 QUALITY ASSURANCE

Visual and Mechanical Inspection: Per 824W107

DC Resistance Check: 100% DC Resistance Check

Data Retention: Standard

5.0 PACKAGING

Standard Packaging: Standard pack per 755W002

TERMINATION CHIP 15 WATT



DATA SHEET PART SERIES: CT1005

HEET 2 OF 2 Dwg 1008725 EN 16-0877 Revision L

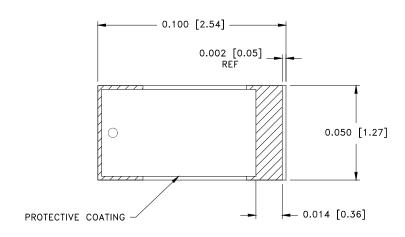
6.0 MECHANICAL

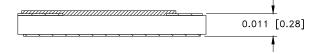
Substrate Material: Beryllia
Resistive Film: Thick Film

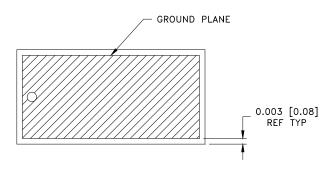
Terminal Material: Thick Film, Nickel Barrier, Solder Plating

Workmanship: Per MIL-STD-454, requirement 9.

Metric Dimensions: Provided for reference only







Unless Otherwise Specified: TOLERANCE: X.XX = ± 0.01 X.XXX = ± 0.005