# RESISTOR TAB & COVER 60 WATT



DATA SHEET PART SERIES: 81-3033TC-X-X

SHEET 1 OF 2 Dwg 81-3033TC EN 13-3532 Revision-

# FEATURES APPLICATIONS

Wide Band Response Broadcast

High Power Filters
Low Capacitance High Power Amplifiers

Easy Installation Isolators
Excellent Heat Transfer Military

Wide Resistance Range Instrumentation

### **GENERAL DESCRIPTION**

EMC Technology offers the widest selection of flangeless resistors worldwide. Tab and cover components offer the highest performance of any style of resistor component.



# ORDERING INFORMATION Part Identifier:

81-3033TC-X-X

Tolerance
Resistance Value

# **SPECIFICATIONS**

### 1.0 ELECTRICAL

Resistance Range: 5 - 200 OHMS

Resistance Tolerance: ±5% standard 1% and 2% available

Typical Capacitance: 0.7 pF

Input Power CW: 60 watts @ 100°C heat sink, derated linearly to zero power at 150°C

Peak Power: 600 watts (based on 10us pulse width and 1% duty cycle)

#### 2.0 ENVIRONMENTAL

Operating Temperature: -55°C to +150°C

Non-operating Temperature: -65°C to +150°C

Temperature Coefficient: +/-200 PPM / °C max

3.0 MARKING

Unit Marking: Logo and Part Number

4.0 QUALITY ASSURANCE

Visual and Mechanical Inspection: Per 824W107

DC Resistance Check: 100% DC Resistance Check

Data Retention: Standard

5.0 PACKAGING

Standard Packaging: Tray

Smiths microwave Cage Codes: 24602 / 2Y194 www.emc-rflabs.com • +1 772-286-9300

Form 423F105 Rev- Specifications are Subject to Change Without Notice

# RESISTOR TAB & COVER 60 WATT



DATA SHEET PART SERIES: 81-3033TC-X-X

SHEET 2 OF 2 Dwg 81-3033TC EN 13-3532 Revision-

### **6.0 MECHANICAL**

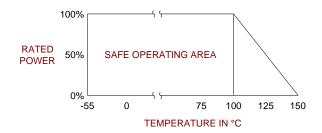
Substrate Material: Beryllium Oxide

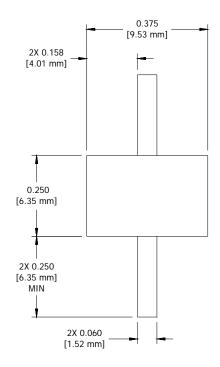
Resistive Film: Thin Film
Cover Material: Alumina

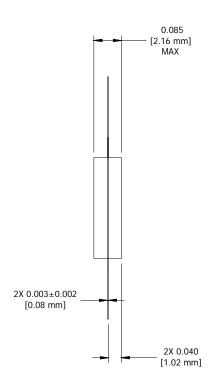
Tab Material: Beryllium Copper

Tab Finish: Tin/Lead

Metric Dimensions: Provided for reference only







Unless Otherwise Specified: TOLERANCE:  $X.XX = \pm 0.02$   $X.XXX = \pm 0.010$