smiths interconnect

Coaxial Probes with SMB Connector

Specialty Test Products



Board Test Spring Probes

Smiths Interconnect offers a wide range of spring contact probes to meet your testing requirements and has long been recognized as the world's largest probe manufacturer. With over 60 different probe series that includes our standard Board Test Fixture Probes as well as our Specialty Test Probes, we provide a full portfolio designed for general purpose test on bare boards, loaded printed circuit boards, surface mount assemblies and other forms of test.

MICRO SERIES PROBES

The Micro probe series range in pitch from 0.20'' (0.51 mm) to 0.030'' (0.76 mm) pitch and are typically between half an inch to an inch in length.

STANDARD PROBES

Our standard probes range in pitch from 0.039" (1.00 mm) to 0.187" (4.75 mm). Within most series, there are multiple length and travel options, including more aggressive probes dimensionally equivalent to the standard probes.

DOUBLE-ENDED PROBES & RECEPTACLES

Double-ended probes feature both a top-side and bottomside compliant plunger. Double-ended receptacles are available with a permanent bottom-side plunger and a replaceable probe on the top side. They are also available with both a top and bottom-side replaceable probe.

LEAD FREE PROBES

The Lead Free probe series is based on our ICT Probe Series. The plunger material, plating and tip geometry have been optimized to provide less wear and contamination build-up while using a moderate spring force of 7 to 8 ounces.

ICT PROBES

The ICT probe design features a bifurcated barrel with four separate fingers. The barrel is compliant and formed against the plunger, thus eliminating any gap between the plunger and barrel. ICT probes are more accurate and stable in resistance than standard designs.

ROTATOR PROBES

Ideal for non-clean and lead-free applications, this aggressive probe rotates 90° at the rated travel, virtually drilling through contaminants with a low spring force.

HIGH CURRENT PROBES

We offer two different high current probe designs in four different pitches. The SH series features a bias ball, which is the most aggressive biasing technique to aid in assuring a low and consistent resistance, cycle after cycle. The SHE Series features a bias spring, an effective biasing technique for many applications.

SWITCH PROBES

A Switch Probe is a spring contact probe and receptacle that has two individual current paths. One current path is closed, the other is open and after a designated travel the second current path closes.

THERMOCOUPLE PROBES

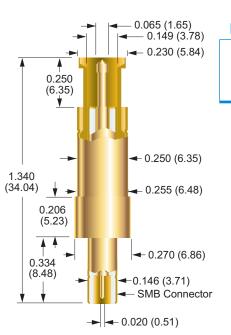
The Thermocouple Probe is an ungrounded, thermally conductive probe used for the measurement of variations in temperature. We offer two Thermocouple Probes: Type T for up to 220°F, and Type K for up to 350°F.

COAXIAL PROBES

Our Coax Probes provide a low noise, controlled impedance signal path with reliable, easy connect/disconnect options. Our designs include a spring-loaded signal probe and a spring-loaded shielding plunger for the ground.

100563 Coax Series

0.300 (7.62) Centers | SMB Connector





Ε

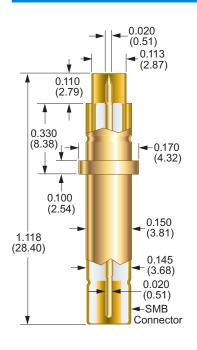
(1.65)

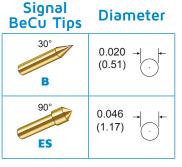
Probe Specifications

-		
Minimum Centers	0.300 (7.62)	
Current Rating	Up to 3 Amps	
Spring Force	Signal Conductor: 2.30 oz (65 g) @ 0.107 (2.72) travel Shielding Plunger: 5.80 oz (164 g) @ 0.107 (2.72) travel	
Nominal Impedance	50 Ω	
Maximum Travel	0.170 (4.32)	
Working Travel	0.107 (2.72)	
Materials		
Barrel	Brass, gold plated	
Spring	Signal Conductor: Beryllium copper, gold plated Shielding Plunger: Stainless steel, gold plated	
Shielding Plunger	Brass, gold plated	
Dielectric Insulator	Teflon	
Shielding Tube	Stainless steel, gold plated	
Signal Conductor	100954	
How to Order		
100563-E 12		
1 Base Part Number 1 0 0 5 6 3		
2 Signal Tip Style		

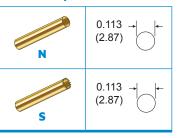
100559 & 100910 Coax Series

0.300 (7.62) Centers | SMB Connector





Shielding BeCu Tips Diameter



Probe Specifications

0.300 (7.62)		
Up to 3 Amps		
Signal Conductor: 1.60 oz (45 g) @ 0.070 (1.78) travel (tip B) 2.00 oz (57 g) @ 0.070 (1.78) travel (tip ES) Shielding Plunger: 4.30 oz (122 g) @ 0.070 (1.78) travel		
50 Ω		
0.090 (2.29) (tip B) 0.075 (1.91) (tip ES)		
0.070 (1.78)		
Materials		
Brass, gold plated		
Signal Conductor: Beryllium copper, gold plated Shielding Plunger: Stainless steel, gold plated		
Beryllium copper, gold plated		
Teflon		
Brass, gold plated		
Series S, Size 00		
How to Order		

100559-B-S		
	1	2 3
1 Base Part Number	1 0 0 5 5 9 Without Flange	
	1 0 0 9 1 0 With Flange	
2	Signal Tip Style	B, E S
3	Shielding Plunger	S Serrated N Flat

4

Global Support

Americas

- Kansas City, KS
 +1 913 342 5544
 info.us@smithsinterconnect.com
- Tampa, FL
 + 1 813 901 7200
 info.tampa@smithsinterconnectinc.com
- Milpitas, CA
 +1 408 957 9607 x-1125
 info.us@smithsinterconnect.com
- Kirkland, QC, Canada
 +1 514 842 5179
 info.us@smithsinterconnect.com
- Salisbury, MD
 +1 800 780 2169
 info.us@smithsinterconnect.com

Europe

- Deggendorf, Germany
 +49 991 250 120
 info.de@smithsinterconnect.com
- Rouen, France
 +33 2 3296 9176
 info.fr@smithsinterconnect.com
- Dundee, UK
 +44 1382 427 200
 info.dundee@smithsinterconnect.com
- Genova, Italy
 +39 0 10 60361
 info.it@smithsinterconnect.com

Asia

- Bangalore, India
 +91 080 4241 0529
 info.in@smithsinterconnect.com
- Singapore
 +65 6846 1655
 info.asia@smithsinterconnect.com
- Mianyang, China
 +86 816 231 5566
 HSICSR@hf-smiths.com
- Suzhou, China
 +86 512 6273 1188
 info.asia@smithsinterconnect.com
- Shanghai, China
 +86 21 2283 8008
 info.asia@smithsinterconnect.com

more > smithsinterconnect.com

Copyright© 2020 Smiths Interconnect | All rights reserved | Version 1.0 The information contained within this document is subject at all times to applicable Export Control regulations and legal requirements