# **TERMINATION FLANGE MOUNT 60 WATT**



**PART SERIES: 32-1036 DATA SHEET** Dwg 32-1036

EN 13-3520

#### **FEATURES**

#### **APPLICATIONS**

Mobile Networks Tab Launch High Power Broadcast


Integrated Heat Sink **High Power Amplifiers** 

Low VSWR Isolators Military Easy Installation

Instrumentation



EMC Technology offers the widest selection of flange mount terminations worldwide. High power flange components offer excellent performance and the convenience of bolt on installation.



#### ORDERING INFORMATION

Part Identifier: 32-1036

#### **SPECIFICATIONS**

## 1.0 ELECTRICAL

Nominal Impedance: 50 ohms Frequency Range: DC - 6.0 GHz VSWR: 1.20:1 Max

Input Power CW: 60 Watts @ 100°C heat sink, derated linearly to zero power and 150°C

Peak Power: 600 Watts (based on 10us pulse width and 1% duty cycle)

DC Resistance: 50 Ω ±5%

#### 2.0 ENVIRONMENTAL

-55°C to +150°C Operating Temperature: Non-operating Temperature: -65°C to +150°C +/-200 PPM / °C max Temperature Coefficient:

## 3.0 MARKING

Unit Marking: Logo and Part Number, legibility and permanency per MIL-STD-130

#### 4.0 QUALITY ASSURANCE

Visual and Mechanical Inspection: Per 824W107

100% DC Resistance Check DC Resistance Check:

Data Retention: Standard

#### **5.0 PACKAGING**

Standard Packaging: Tray Packaging

smiths microwave Form 423F101

Rev-

Cage Codes: 24602 / 2Y194 Specifications are Subject to Change Without Notice

# TERMINATION FLANGE MOUNT 60 WATT



DATA SHEET PART SERIES: 32-1036 SHEET 2 OF 2
Dwg 32-1036

EN 13-3520 Revision-

#### **6.0 MECHANICAL**

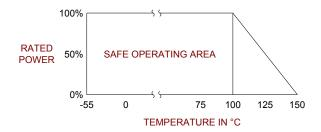
Substrate Material: Beryllium Oxide

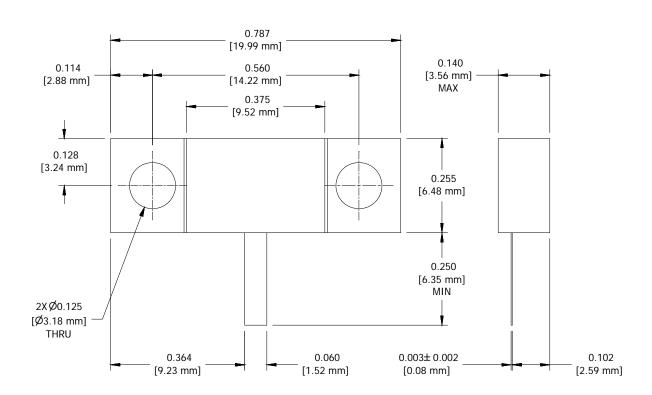
Resistive Film: Thin Film
Cover Material: Alumina

Tab Material: Beryllium Copper

Tab Finish: Tin/Lead
Flange Material: Copper
Flange Finish Nickel

Metric Dimensions: Provided for reference only





Unless Otherwise Specified: TOLERANCE:  $X.XX = \pm 0.02$   $X.XXX = \pm 0.010$