## **TERMINATION TAB & COVER 150 WATT**



**DATA SHEET** PART SERIES: 82-7002TC

SHEET 1 OF 2 Dwg 82-7002TC

EN 13-3498

#### **FEATURES APPLICATIONS**

Mobile Networks Wide Band Response High Power Broadcast


**Direct Attached High Power Amplifiers** 

Low VSWR Isolators Easy Installation Military

**Excellent Heat Transfer** Instrumentation

#### **GENERAL DESCRIPTION**

EMC Technology offers the widest selection of flangeless terminations worldwide. Tab and cover components offer the highest performance of any style of termination component.



#### ORDERING INFORMATION

Part Identifier: 82-7002TC

#### **SPECIFICATIONS**

#### 1.0 ELECTRICAL

Nominal Impedance: 50 ohms Frequency Range: DC - 2.0 GHz VSWR: 1.15:1 Max

Input Power CW: 150 Watts @ 100°C heat sink, derated linearly to zero power and 150°C

Peak Power: 1500 Watts (based on 10us pulse width and 1% duty cycle)

DC Resistance: 50 Ω ±5%

#### 2.0 ENVIRONMENTAL

-55°C to +150°C Operating Temperature: Non-operating Temperature: -65°C to +150°C Temperature Coefficient: +/-200 PPM / °C max

3.0 MARKING

Unit Marking: Logo and Part Number, legibility and permanency per MIL-STD-130

### **4.0 QUALITY ASSURANCE**

Visual and Mechanical Inspection: Per 824W107

DC Resistance Check: 100% DC Resistance Check

Data Retention: Standard

**5.0 PACKAGING** 

Standard Packaging: Tray Packaging

Smiths microwave Form 423F102 Rev-

Cage Codes: 24602 / 2Y194 Specifications are Subject to Change Without Notice

# TERMINATION TAB & COVER 150 WATT



DATA SHEET PART SERIES: 82-7002TC SHEET Dwg 82-

SHEET 2 OF 2 Dwg 82-7002TC EN 13-3498 Revision-

#### **6.0 MECHANICAL**

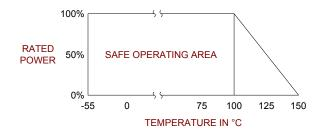
Substrate Material: Aluminum Nitride

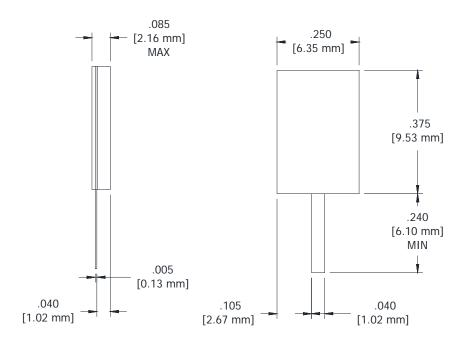
Resistive Film: Nichrome Cover Material: Alumina

Tab Material: Beryllium Copper

Tab Finish: Tin/Lead

Metric Dimensions: Provided for reference only





Unless Otherwise Specified: TOLERANCE:  $X.XX = \pm 0.02$   $X.XXX = \pm 0.010$