ATTENUATOR CVD DIAMOND CHIP 20 WATTS





DATA SHEET PART SERIES: CA0505D XXT SHEET 1 OF 2

EN 13-3904

FEATURES

APPLICATIONS

CVD Diamond Substrate

Small Size **Highest Thermal Performance**

Excellent Peak Power Capability Self Passivated Thin Film Resistors

Pure Gold Input/Output Pads Wire Bondable or Solderable

Meets NASA Out-Gassing Requirements

Stabilize Amplifiers


Improve VSWR Between Stages Protect Inputs from Overload

Set Amplification Gain/Power

Isolate Oscillators **Isolate Couplers**

Sample Output Power

Ideal for Space and Military



GENERAL DESCRIPTION

CVD Diamond Chip Attenuators offer extremely high power ratings and smallest size watt-per-watt of any attenuator configuration on the planet. These attenuators may be used in applications up to 30 GHz and are ideal for military and space applications because of their high power capability, broad frequency response and small, light-weight size. These attenuators are processed using all thin film construction and have pure thin film gold terminals that are both wire bondable and solderable. They are ideal for peak power applications. High reliability tested versions per MIL-PRF-55342 are also available. Select from tape and reel or waffle packaging. These products are S-level approved. They also meet NASA out-gassing requirements for space applications.

ORDERING INFORMATION

Part Identifier:

CA0505D XXT

Attenuation Value

SPECIFICATIONS

1.0 ELECTRICAL

Nominal Impedance: 50 Ω

DC - 26.5 GHz Frequency Range: Attenuation Values Available: 0-10, 15, 20, 30 dB

Attenuation Accuracy:

ATTENUATION ACCURACY (dB)						
dB VALUE	DC – 8 GHz	8 -12.4 GHz	12.4 – 18 GHz	18 – 26.5 GHz		
0	+ 0.25	+ 0.30	+ 0.50	+ 0.70		
1 – 3	± 0.25	± 0.30	± 0.50	± 0.50		
4 – 6	± 0.25	± 0.30	± 0.50	± 0.75		
7 – 10	± 0.25	± 0.30	± 0.50	± 1.00		
15, 20	± 0.50	± 0.50	± 0.75	± 1.00		
30	± 0.50	± 0.50	± 1.00	± 1.50		

Input Power CW: 20 Watts

Peak Power: 200 Watts (1 µs pulse width/1% duty cycle)

VSWR:

VSWR (MAX)						
dB VALUE	DC – 8 GHz	8 -12.4 GHz	12.4 – 18 GHz	18 – 26.5 GHz		
0-10, 15, 20, 30	1.25:1	1.30:1	1.40:1	1.50:1		

2.0 ENVIRONMENTAL

Operating Temperature: -55°C to +150°C Non-operating Temperature: -65°C to +150°C

smiths microwave Form 423F121 Rev -Cage Codes: 24602 / 2Y194 www.emc-rflabs.com • +1 772-286-9300 Specifications are Subject to Change Without Notice AS 9100, ISO 9001 and 14001 Certified

ATTENUATOR CVD DIAMOND CHIP 20 WATTS





DATA SHEET PART SERIES: CA0505D XXT

EN 13-3904

3.0 MARKING

Unit Marking: None

4.0 QUALITY ASSURANCE

Sample Inspect Per MIL-STD-105, Level II, 1.0% AQL. Visual and Mechanical Inspection for Conformance to Outline Drawing Measure DC Attenuation Data Retention - Standard

5.0 PACKAGING

Standard: Waffle Packaging

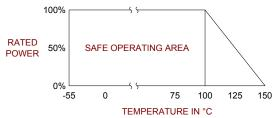
6.0 MECHANICAL

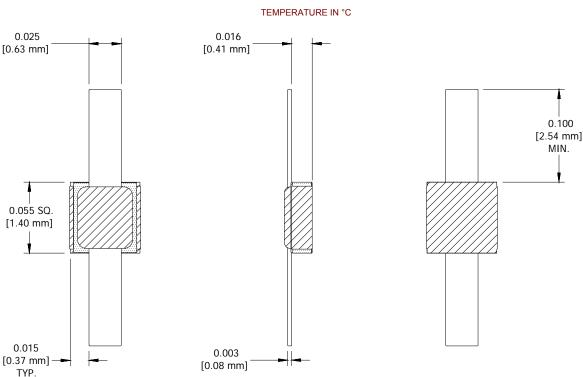
Substrate Material: CVD Diamond Tantalum Nitride Resistive Film:

Copper, Gold Plated, Nickel Underplate Tabs:

Construction Material: Thin Film

Metric Dimensions: Provided for reference only





Unless Otherwise Specified: TOLERANCE: $X.XX = \pm 0.01$ $X.XXX = \pm 0.005$