smiths interconnect

# 0.039" Centers Standard Spring Probes

### **Board Test Fixture Probes & Receptacles**



# **Board Test Spring Probes**

Smiths Interconnect offers a wide range of spring contact probes to meet your testing requirements and has long been recognized as the world's largest probe manufacturer. With over 60 different probe series that includes our standard Board Test Fixture Probes as well as our Specialty Test Probes, we provide a full portfolio designed for general purpose test on bare boards, loaded printed circuit boards, surface mount assemblies and other forms of test.

#### **MICRO SERIES PROBES**

The Micro probe series range in pitch from 0.20" (0.51 mm) to 0.030" (0.76 mm) pitch and are typically between half an inch to an inch in length.

#### **STANDARD PROBES**

Our standard probes range in pitch from 0.039" (1.00 mm) to 0.187" (4.75 mm). Within most series, there are multiple length and travel options, including more aggressive probes dimensionally equivalent to the standard probes.

#### **DOUBLE-ENDED PROBES & RECEPTACLES**

Double-ended probes feature both a top-side and bottomside compliant plunger. Double-ended receptacles are available with a permanent bottom-side plunger and a replaceable probe on the top side. They are also available with both a top and bottom-side replaceable probe.

#### LEAD FREE PROBES

The Lead Free probe series is based on our ICT Probe Series. The plunger material, plating and tip geometry have been optimized to provide less wear and contamination build-up while using a moderate spring force of 7 to 8 ounces.

#### **ICT PROBES**

The ICT probe design features a bifurcated barrel with four separate fingers. The barrel is compliant and formed against the plunger, thus eliminating any gap between the plunger and barrel. ICT probes are more accurate and stable in resistance than standard designs.

#### **ROTATOR PROBES**

Ideal for non-clean and lead-free applications, this aggressive probe rotates 90° at the rated travel, virtually drilling through contaminants with a low spring force.

#### **HIGH CURRENT PROBES**

We offer two different high current probe designs in four different pitches. The SH series features a bias ball, which is the most aggressive biasing technique to aid in assuring a low and consistent resistance, cycle after cycle. The SHE Series features a bias spring, an effective biasing technique for many applications.

#### **SWITCH PROBES**

A Switch Probe is a spring contact probe and receptacle that has two individual current paths. One current path is closed, the other is open and after a designated travel the second current path closes.

#### THERMOCOUPLE PROBES

The Thermocouple Probe is an ungrounded, thermally conductive probe used for the measurement of variations in temperature. We offer two Thermocouple Probes: Type T for up to 220°F, and Type K for up to 350°F.

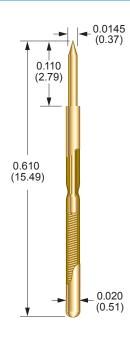
#### **COAXIAL PROBES**

Our Coax Probes provide a low noise, controlled impedance signal path with reliable, easy connect/disconnect options. Our designs include a spring-loaded signal probe and a spring-loaded shielding plunger for the ground.

## **SS-30 Series**

#### 0.039 (1.00) Centers

For RSS-30 Series Receptacles see pg. 6



BeCu Tips	Diameter
30° B	0.0145 → + + (0.37)
	0.0145 → (- (0.37)
60° U	0.0145 → (0.37)
UT	0.011 (0.28) 0.145 (0.37)

#### **Probe Specifications**

Minimum Centers	0.039 (1.00)		
Current Rating	Up to 3 Amps		
Spring Force	1.30 oz (37 g) or 1.60 oz (45 g) @ 0.067 (1.70) travel		
Preload Force	0.50 oz (14 g)		
Typical Resistance	< 40 mΩ		
Maximum Travel	0.100 (2.54)		
Working Travel	0.067 (1.70)		
Materials			
Barrel	Nickel/silver, preplated gold		
Spring	Stainless steel or music wire, gold plated		
Plunger	Beryllium copper, gold plated over nickel, or Duralloy™		
How to Order			
SS-30-B-1.3-G 1 2 3 4 5			
1 Series	SS		
2 Size	3 0		

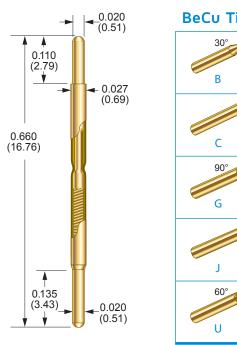
3	Tip Style	B, J, U, U T
4	Spring Force	1. 3 oz 1. 6 oz
5	Plunger Plating	G Gold D Duralloy™

-

# S-00 Series

#### 0.039 (1.00) Centers

For R-00 Series Receptacles see pg. 7



BeCu Tips	Diameter
B	0.020 → (+ (0.51) (.)
c	0.020 → + (0.51) →
90° G	0.020 → (0.51) →
J	0.020 → (0.51) →
60° U	0.020 → (0.51) →

#### **Probe Specifications**

Minimum Centers	0.039 (1.00)
Current Rating	Up to 3 Amps
Spring Force	1.30 oz (37 g) or 1.60 oz (45 g) @ 0.050 (1.27) travel
Preload Force	0.60 oz (17 g) (1.30 oz spring/BeCu) 0.70 oz (20 g) (1.60 oz spring/stainless steel)
Typical Resistance	< 55 mΩ
Maximum Travel	0.090 (2.29)
Working Travel	0.050 (1.27)
Materials	
Barrel	Nickel/silver, preplated gold
Spring	Beryllium copper or stainless steel, gold plated

#### How to Order

Plunger

	S - 00 1 2	- J - 1.3 - G 3 4 5
1	Series	S
2	Size	0 0
3	Tip Style	BCGJU
4	Spring Force	1.3 oz 1.6 oz
5	Plunger Plating	G Gold D Duralloy™

or Duralloy™

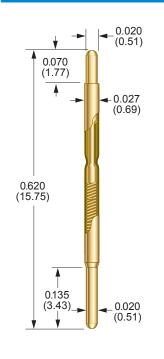
Beryllium copper, gold plated over nickel,

4

# **SS-40 Series**

#### 0.039 (1.00) Centers

For R-00 Series Receptacles see pg. 7



BeCu Tips	Diameter
30° B	0.020
c	0.020 → + + (0.51) →
90° G	0.020 → + + (0.51) · ·
	0.020 →    + (0.51) →
60° te	0.020 - (0.51)

#### **Probe Specifications**

Minimum Centers	0.039 (1.00)
Current Rating	Up to 3 Amps
Spring Force	1.80 oz (51 g) or 2.40 oz (68 g) @ 0.050 (1.27) travel
Preload Force	1.10 oz (31 g) (1.80 oz spring/BeCu) 1.50 oz (43 g) (2.40 oz spring/stainless steel)
Typical Resistance	< 55 mΩ
Maximum Travel	0.050 (1.27)
Working Travel	0.050 (1.27)
Materials	
Barrel	Nickel/silver, preplated gold
Spring	Beryllium copper or stainless steel, gold plated
Plunger	Beryllium copper, gold plated over nickel, or Duralloy™

#### How to Order

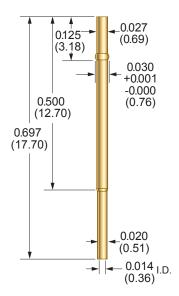
	SS-40 12	- J - 1.8 - G 3 4 5
1	Series	SS
2	Size	4 0
3	Tip Style	B, C, G, J, U
4	Spring Force	1.8 oz 2.4 oz
5	Plunger Plating	G Gold D Duralloy™

## **RSS-30 Series**

#### 0.039 (1.00) Centers

For SS-30 Series Probes see pg. 3

Part Number	Style/Termination	Receptacle Length	Probe/Receptacle Combined Length	
R-SS-30-CR	Crimp	0.697 (17.70)	0.807 (20.50)	
R-SS-30-SC	Solder Cup	0.697 (17.70)	0.807 (20.50)	
R-SS-30-PW	Preattached Wire <sup>(1)</sup>	0.697 (17.70)	0.807 (20.50)	



#### **Probe Specifications**

3 Termination

Minimum Centers	0.039 (1.00)		
Drill Size	0.75 mm		
Mounting Hole Size	0.028/0.0295 (0.71/0.75)		
Recommended Wire	30 gage		
Materials	Nickel/silver, preplated gold		
Tools			
Crimping Pliers	CP-SS-30 (for 30 gage solid conductor)		
Insertion Tool	RT-SS-30 (for flush mount)		
How to Order			
R	- SS- 30- CR 1 2 3		
1 Series	R - S S		
2 Size	3 0		
	C R Crimp S C Solder Cup		

PW-12

PW-36-

1

Preattached wire 12",

1" strip length<sup>(1)</sup> Preattached wire 36",

1" strip length<sup>(1)</sup>

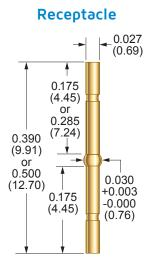
6

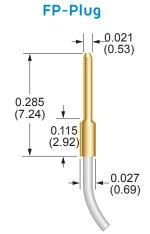
# **R-00 Series**

#### 0.039 (1.00) Centers

For S-00 Series Probes see pg. 4 For SS-40 Series Probes see pg. 5

Part Number	Style/Termination	Receptacle or	Probe/Receptacle Combined Length		Probe/Receptacle Combined Length	
		Terminal Length	S-00	SS-40	S-00	SS-40
R-00-W-390	Receptacle	0.390 (9.91)	0.915 (23.24)	0.875 (22.23)	1.030 (26.16)	0.990 (25.15)
R-00-W-500	Receptacle	0.500 (12.70)	1.025 (26.04)	0.985 (25.02)	1.140 (28.96)	1.100 (27.94)
FP-Plug	Plug-In Terminal <sup>(1)</sup>	0.285 (7.24)	—	—	—	_





#### **Probe Specifications**

Minimum Centers	0.039 (1.00)
Drill Size	0.75 mm
Mounting Hole Size	0.028/0.0295 (0.71/0.75)
Recommended Wire	30 gage
Receptacle Materials	Nickel/silver, gold plated
Plug-In Terminal Materials	Beryllium copper, preplated gold
Tools	
Crimping Pliers	CP-00-390 (for 30 gage solid conductor) CP-00-500 (for 30 gage solid conductor)
Insertion Tool	RT-00
How to Order: Receptacle	
R    -    0    0    -    W    -    3    9    0      1    2    3    4	
1 Series	R
2 Size	0 0
2 Size 3 Termination	0 0 W Receptacle
3 Termination	W      Receptacle        3 9 0      0.390 in.      5 0 0      0.500 in.
3 Termination 4 Length	W      Receptacle        3 9 0      0.390 in.      5 0 0      0.500 in.
3 Termination 4 Length	W      Receptacle        3 9 0      0.390 in.      5 0 0      0.500 in.
3 Termination 4 Length	W Receptacle <b>3 9 0</b> 0.390 in. <b>5 0 0</b> 0.500 in. Terminal - PLUG - 3 6 - 1
3 Termination 4 Length How to Order: 7	W Receptacle      3 9 0    0.390 in.      5 0 0    0.500 in.      Terminal      - PLUG - 36 - 1      1    2
3 Termination 4 Length How to Order: 7	W Receptacle 3 9 0 0.390 in. 5 0 0 0.500 in. Terminal - PLUG - 3 6 - 1 1 2 FP - PLUG
3 Termination 4 Length How to Order: 7 F P 1 Series	W Receptacle      3 9 0    0.390 in.      5 0 0    0.500 in.      Terminal      - PLUG - 36 - 1      1    2      F P - PLUG      0 0 - 0    No wire

1. Wire length 36" with a 1" strip length, 12" & 36" standard, white solid conductor Kynar wire 2. To order without preattached wire, wire length and strip length from end of the part number. Dimensions are in inches (mm) | All specifications are subject to change

# Global Support

# Americas

- Kansas City, KS
  +1 913 342 5544
  info.us@smithsinterconnect.com
- Tampa, FL
  + 1 813 901 7200
  info.tampa@smithsinterconnectinc.com
- Milpitas, CA
  +1 408 957 9607 x-1125
  info.us@smithsinterconnect.com
- Kirkland, QC, Canada
  +1 514 842 5179
  info.us@smithsinterconnect.com
- Salisbury, MD
  +1 800 780 2169
  info.us@smithsinterconnect.com

- Europe
- Deggendorf, Germany
  +49 991 250 120
  info.de@smithsinterconnect.com
- Rouen, France
  +33 2 3296 9176
  info.fr@smithsinterconnect.com
- Dundee, UK
  +44 1382 427 200
  info.dundee@smithsinterconnect.com
- Genova, Italy
  +39 0 10 60361
  info.it@smithsinterconnect.com

# Asia

- Bangalore, India
  +91 080 4241 0529
  info.in@smithsinterconnect.com
- Singapore
  +65 6846 1655
  info.asia@smithsinterconnect.com
- Mianyang, China
  +86 816 231 5566
  HSICSR@hf-smiths.com
- Suzhou, China
  +86 512 6273 1188
  info.asia@smithsinterconnect.com
- Shanghai, China
  +86 21 2283 8008
  info.asia@smithsinterconnect.com

#### more > smithsinterconnect.com

Copyright© 2020 Smiths Interconnect | All rights reserved | Version 1.0 The information contained within this document is subject at all times to applicable Export Control regulations and legal requirements